# IRELAND

# **WASTEWATER TREATMENT**

**Tricel<sup>®</sup> Novo** For Single Dwellings & Small Communities

Innovative design for superior performance









## What is the Tricel Novo

Tricel Novo wastewater treatment plants are reliable, easy to install and simple to maintain for all wastewater requirements. These highly functional plants can cater for ranges from 1 to 50 PE (population equivalents).

The Tricel Novo submerged aeration plant is suitable for domestic and light commercial or communal applications and uses simple proven fixed bed technology. Each system comprises of 3 independent treatment zones, all fulfilling a different stage of the purification process.

## How a Tricel Novo works

These plants use a simple, proven technology, consisting of 3 treatment zones. In each zone a different stage of the treatment occurs.

- 1. Wastewater from the dwelling, toilets, sinks, shower etc., enters the plant.
- Effluent enters the primary settlement chamber. Settlement occurs when the heavier solids drop out of the wastewater and settle to the bottom of the tank to create sludge, and the lighter solids float to the top of the water to create a scum. The top layer acts as a seal and stops odours escaping. This chamber separates up to 70% of the solids present.
- 3. Next is the aeration chamber, where masses of naturally occurring bacteria inhabit specially designed plastic filter media. The bacteria feed on the waste removing it from the liquid. A continues supply of air from a low pressure, high volume compressor in the top section of the unit sustains these bacteria. Wastewater passes through the filter media over and over, ensuring a very high treatment efficiency.
- 4. The liquid then proceeds to the final settlement chamber. Any remaining minute bacterial particles separate from the liquid within this chamber before discharge from the plant. This process slows the

## Key features & benefits

- Compression moulded SMC tank. The compression moulding process is one of the most technologically developed processes available to manufacture structural composites. Components are manufactured under heat and high pressure and have unrivalled strength and durability over standard GRP tanks or Polyethylene tanks.
- SMC is unique in the wastewater treatment industry with Tricel SMC tanks operating in some of the harshest climatic conditions for over 50 years with no defects.
- Tricel's ceramic diffuser is unique in the domestic wastewater treatment plant market and will last twice

#### **European Certification Requirements**

All Tricel wastewater treatment plants have been tested to European certification EN 12566–3 and comply with the requirements of S.R. 66:2015. This certification tests all plants for strength, water tightness, durability and treatment efficiency.

By using a wastewater treatment plant which is CE certified clients can rest assured that it has complied with tests and inspections which guarantee a high level of security and efficiency.

liquid's velocity, allowing for any final trace impurities to settle to the bottom of the tank section. A sludge return system then returns these impurities back to the primary settlement chamber.

5. The remaining treated liquid now meets the required standard and is safely passed out of the Tricel Novo plant system. The treated effluent is now ready for discharge to a suitably designed discharge area as required by the relevant local authority.



Tricel Novo Wastewater Treatment Plant has an overall efficiency of 95.9% BOD removal

as long as all standard competitors rubber equivalents. This saves money in both call out fees and replacement parts.

- No concrete backfill for installation on most sites saving up to €400 over lower quality GRP or Polyethylene alternatives from competitors.
- No moving parts or pumps in the plant ensuring reliable operation and minimal maintenance and repair costs.
- Tricel Novo plants are designed with a shallow invert to reduce both installation and time costs.

Call us Today for a Free Quote + 353 (0) 64 6632421 sales@tricel.ie

#### Homeowners: Individual domestic installation



The lightweight nature of the system makes for easy on-site delivery.



No need for big excavators and large holes that disrupt and disturb your garden.



Very low visual impact from fully installed units.

# Larger projects: Commercial installations up to 50PE



These plants are suitable for installation at housing estates, camping sites, hotels etc., and have low maintenance and running costs.



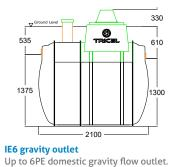
 Each WWTP unit is constructed of lightweight SMC and is easy to manoeuvre which simplifies the installation process.



 Example of a fully installed 50PE Novo Wastewater Treatment Plant (WWTP) in a 5-star hotel.

#### **Technical characteristics/ Plant dimensions**

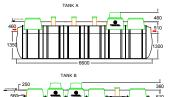
Novo Design Population		No. of people	Length	Width	Height	Nominal inlet/ outlet diameter	Weight empty	Inlet invert to base	Outlet invert to base	Inlet invert to ground level	Air blower rating (Mean)
			m			mm	kg	m			watts
IE6		1-6	2.1	1.64	2.24	110	270	1.375	1.3	0.535	70
IE6+*		2-6	2.6	1.64	2.24	110	300	1.375	1.3	0.535	70
IE8		2-8	2.6	1.64	2.24	110	300	1.375	1.3	0.535	86
IE10		3-10	3.1	1.64	2.24	110	370	1.375	1.3	0.535	86
IE12		4-12	3.6	1.64	2.27	110	400	1.375	1.3	0.535	100
IE18		6-18	4.6	1.64	2.27	110	500	1.375	1.3	0.535	215
IE24		8-24	6.6	1.64	2.27	150	700	1.35	1.3	0.56	215
IE30	Tank A	10-30	2.6	1.64	1.99	150	300	1.35	1.3	0.46	
	Tank B		5.6	1.64	2.27	150	600	1.35	1.3	0.56	215 + 86
IE36	Tank A	12-36	3.6	1.64	1.99	150	400	1.35	1.3	0.46	
	Tank B		6.6	1.64	2.27	150	700	1.35	1.3	0.56	215 + 86
IE42	Tank A	14-42	5.6	1.64	2.27	150	600	1.35	1.3	0.46	
	Tank B		5.6	1.64	2.27	150	600	1.35	1.3	0.56	215 x 2
IE50	Tank A	16-50	6.6	1.64	2.27	150	700	1.35	1.3	0.46	
	Tank B		6.6	1.64	2.27	150	700	1.35	1.3	0.56	215 + 130 + 86




535 1375 2100 1660 1660 1660 1660 1660

330

1-6 domestic pumped unit. Suitable for pumping to a raised discharge area (over).





IE50 gravity outlet Suitable for commercial installation, caters for up to 50 people.

#### Tricel Novo riser options for deep installation

Tricel offer 3 different manhole riser heights to suit different invert/inlet levels. Manhole risers allow for the positioning of the treatment plants at the depth which is optimum to each individual installation.Wastewater is gravity fed from the home to your treatment plant. The inlet pipe's position from the premises determines the excavation depth for the WWT plant. Tricel offer a choice of manhole risers 250mm/500mm/750mm to help with installation where site conditions require a flexible solution.

#### **Tricel Group**

Tricel is a world recognised global provider of **high-performance solutions**. Today, the company operates across multiple industries such as **Environmental**, **Construction**, **Water and Distribution**, including both composite materials and lubricants.

We occupy a unique position in the field of reinforced plastics, combining the technical expertise of **over 60 years in the press-moulding and composites industry.** Tricel is proud of being one of the largest manufacturers of wastewater treatment plants in Europe, and are regarded by regulators as the standard setters within the industry.

**Tricel are experts in Sheet Moulding Compound (SMC)** processes and produce the only wastewater treatment plant in Europe constructed from this material. This process gives the highest strength to thickness ratio of any tank on the market, and has no risk of corrosion over time.

Our company offers industry **leading innovative solutions** that our customers can trust, and with operations in **17 locations** across Europe we supply a comprehensive range of products to **over 50 countries worldwide**.





The Tricel Environmental Waste Water Treatment Plants are fully tested and accredited to **European standards for CE certification**. PIA (Prüfinstitut für Abwassertechnik GmbH) are the leading Test Institute in Europe for wastewater technology. Tricel Wastewater treatment plants meet with **EN12566-3** requirements which test both the quality of the components as well as the overall performance of the plant.



The **Irish Water Treatment Association (IWTA)** is the national association for the treatment, conservation, recycling and reuse of water and wastewater.



The Irish Onsite Wastewater Association (IOWA) formed in 2007 with the goal of improving the standard of professionalism in the on-site treatment of wastewater in Ireland.

## WARRANTY - IRELAND ONLY



- The warranty period for mechanical parts within the products is **12 months** from the date of purchase. This includes the compressor, control panel, ceramic diffuser and all internal components.
- The SMC structure of the tanks carry a **10 year warranty** from date of purchase.
- All products are **CE certified to EU safety**, health and environmental requirements.

All warranties are subject to correct installation and use of the product, including maintenance as per manufacturer guidelines

Get a Quote

Contact us Today to get a free quote on 00 353 (0) 64 6632421 or email us at sales@tricel.ie

Tricel, Ballyspillane Industrial Estate, Killarney, Co Kerry, Ireland Tel: +353 (0) 64 6632421 | Email: sales@tricel.ie | www.tricel.ie

In accordance with Tricel's normal policy of product development these specifications are subject to change without notice. Tricel (Killarney) Unlimited Company trading as Tricel



